



2024 Tundra

Tough today. Tough tomorrow.

The 2024 Toyota Tundra pairs remarkably rugged capability with premium comfort and advanced technology to fuel your every adventure. With the intensity of its twin-turbo engine and exceptional towing power,¹ it's ready to work hard and play even harder.













Cover image: TRD Pro CrewMax shown in Magnetic Gray Metallic. See numbered footnotes in Disclosures section.

PERFORMANCE

Turbocharged muscle.

Tundra's modern muscle delivers exceptional power without sacrificing efficiency. Equipped to go the extra mile, this full-size pickup has up to an EPA-estimated 22 combined mpg rating.² The moment you step on the gas, you're ready for action. And you can keep on driving with confidence, knowing this truck was built with the quality, durability and reliability Toyota is recognized for.



Electrified i-FORCE MAX powertrain

Tundra's available i-FORCE MAX engine applies hybrid tech for more performance. By pairing the twin-turbo V6 with an electric motor, this hybrid engine generates an electrifying 437 horsepower with an amazing 583 lb.-ft. of torque. And the unique placement of the electric motor between the engine and transmission allows power to be transferred efficiently, without any lag. Charging up the trail or merging onto the freeway — the second you feel the instantaneous torque across the powerband, you're ready to keep the adventure going.



i-FORCE twin-turbo V6 engine

The power at the heart of Tundra. Tundra's i-FORCE twin-turbo V6 engine delivers up to 389 horsepower and 479 lb.-ft. of torque. And its 10-speed automatic transmission helps you harness more power when climbing a muddy hill, towing a trailer, or cruising on the freeway.



Max towing of up to 12,000 lbs.

Its powertrain, frame and suspension work together to give Tundra an available max towing capacity of up to 12,000 lbs! Whether you're towing your trailer for a weekend getaway or taking the ATVs out for a spin in the desert, Tundra helps you haul with confidence.

CAPABILITY

Hauling heavyweight.

Enjoy the power of a premium towing machine. Tundra makes accessing new destinations with all your gear easier than ever. Its available Adaptive Variable Suspension and Load-leveling Rear Height Control Air Suspension equip you with the capability you need to tow with confidence while always looking out for rough roads ahead.



Crawl Control

Available on TRD Pro and 4x4 TRD Off-Road Packages, Tundra's next-generation Crawl Control (CRAWL) system helps you smoothly and quietly take on tough terrain. With the simple press of a button, this advanced system automatically modulates the throttle and brakes on five low-speed settings, so you can keep your focus on navigating across difficult terrain.



Multi-Terrain Select

When you're in the thick of it, this available system helps regulate wheelspin by automatically adjusting the engine throttle and traction control. In 4x4 low or high range, a quick turn of the dial toggles between terrain modes: Mud, Sand, Rock, Mogul (i-FORCE only) or Auto (i-FORCE MAX only).

Electronically locking rear differential

Tundra's available electronically controlled locking rear differential for TRD Pro and 4x4 TRD Off-Road Packages evenly distributes engine power to both rear wheels. Once the system is engaged, both rear wheels move at the same speed and provide more grip in low-traction conditions.





14-in. Toyota Audio Multimedia touchscreen

Get a better view of what's around you on Tundra's impressive available 14-in. Toyota Audio Multimedia touchscreen. Synced up to multiple cameras placed on the front, rear and sides of Tundra, the large interactive display lets you choose different views. And with the available Multi-Terrain Monitor⁵ activated, you can check your immediate surroundings for obstacles as you take on tricky terrain.

TECHNOLOGY

Built for high-tech treks.

Outfitted with the latest Toyota tech, Tundra features a Human Machine Interface (HMI). This advanced system uses Tundra's available 14-in. multimedia touchscreen to heighten your interaction through sight, touch and voice activation — helping you stay connected to every adventure.





Panoramic View Monitor

Tundra's available Panoramic View Monitor (PVM)⁶ uses cameras on the front, sides and rear of the truck to give you a better view of what's going on outside.

Trailer Backup Guide with Straight Path Assist

Using sensors and cameras, Tundra's available driver assistance technology helps keep your trailer in a straight line as you back up?

Blind Spot Monitor with Rear Cross-Traffic Alert

Tundra's available Blind Spot Monitor (BSM)⁸ is designed to warn you when a vehicle in the next lane enters your blind spot on either side of the truck. When the system detects a trailer is being towed, the BSM extends the area of detection and alert in consideration of the trailer. And when you're reversing out of a tight spot, available Rear Cross-Traffic Alert (RCTA)¹⁰ helps detect vehicles approaching from either side, warning you with side mirror indicators and a warning tone. Altogether, Tundra's advanced driver assistance features help bring added peace of mind to every journey.

DESIGN & UTILITY

Optimized for adventure.

With a backbone as tough as Tundra's, this advanced body-on-frame hauler is always up for the challenge.




Fully boxed steel frame and multi-link rear suspension

Tundra's fully boxed, high-strength steel ladder frame provides enhanced rigidity, capability and driving comfort. The wide rear frame member improves stability and towing capability, while the double-size frame cross members provide extra reinforcement, making this Tundra one of the most durable body-on-frame haulers to come off our Texas assembly line. A modern suspension to match its modern fully boxed frame, Tundra's multi-link rear suspension delivers ride comfort, straight-line stability and overall handling dynamics on the road, trail and everywhere in between. And with this coil-spring suspension, Tundra can deliver exceptional towing performance.

Ultra-durable composite bed

Tundra's aluminum-reinforced bed is composed of an ultra-durable Sheet-Molded Composite (SMC) surface. This strong and resilient bed boasts a greater impact strength than aluminum and acts as a shield against dents, impact dings and rust. Even with its max payload of 1940 lbs.³⁷ loaded in the back, this rugged, high-tech bed offers added protection to help keep your Tundra looking good for years to come.





INTERIOR

A first-class cabin.

Tundra's premium interior offers leather-trimmed and soft-touch materials throughout, plenty of room for friends or gear, and a driver's seat that fits like a glove.

Premium leather-trimmed seats

Bring maximum comfort to wild rides. Tundra's available premium leather-trimmed seats are designed with a wide shoulder to give you more support. And for an even bolder look, TRD Pro offers an available Cockpit Red SofTex^{®46} trim.

Heated and ventilated seats


Warm up on your way up the mountain. Cool down when you're under the desert sun. No matter the climate, Tundra's available heated and ventilated front and rear seats help you wander in total comfort.

Rear-seat storage

Tundra's versatile rear seats flip and fold — helping you make space for more gear.¹¹ And on certain models, Tundra's rear seats flip up for added storage underneath. Thoughtfully designed, this cabin is ready for your next big trip.

Power vertical rear window

A signature Toyota feature. Tundra CrewMax features a standard rear glass window that raises and fully lowers with the push of a button. When you're camped on the trail, this handy feature optimizes airflow inside the cabin — and gives your four-legged friend a better view.



See numbered footnotes in Disclosures section.

Off-road beast with upscale shine.

From the ground up, Tundra's design pays homage to Toyota's legendary adventurous look. Bold lines, bulging fenders and a powerful front grille hint at the capability that lives under the sheet metal and show onlookers that this truck can handle the toughest demands.





Premium LED headlights

High-performance, efficient LED headlights give Tundra a striking look. And these fully LED headlights offer available dynamic sequential turn signals, Daytime Running Lights (DRL) and LED low and high beams, for better visibility. In addition to Tundra's standard manual-leveling headlights, its available auto-leveling headlights stay level to help with safe towing and hauling without any input from the driver.



Distinct Platinum and 1794 Edition styling

Right off the bat, Tundra's thick bumper interlocks with its brawny grille to create a strong, visceral image. Platinum's bold grille — featuring dark chrome-finished accents — sends a powerful message that this truck is a premium recreation machine. And with a modern Western design, 1794 Edition's bright chrome-finished grille lets everyone know this rugged rig rides in a league of its own.



Available SX Package

Get more bang for your truck — customize your vehicle to be as bold as you, with Tundra's SX Package. Dress up your Tundra with stunning dark gray metallic 18-in. wheels and black body-color trim, including on the outer door handles and the rear inboard bumper. Similar styling can be found inside the cabin, as black accents replace silver-colored trim.



TRD FAMILY

The total package.

Designed to make your outdoor adventures even greater, the team at Toyota Racing Development (TRD) has built on Tundra's pedigree of toughness. Whether it's with the TRD Off-Road Package, TRD Sport Package or TRD Pro grade, you'll be ready for the trail with the unique performance, capability and styling enhancements that each package provides. TRD Off-Road Package available on SR5, Limited, Platinum and 1794 Edition. TRD Sport Package available on SR5.





TRD Pro

Built for the great outdoors. TRD Pro's BBS^{®12} forged wheels come wrapped in Falken^{®13} WILDPEAK all-terrain tires. A high-strength aluminum TRD Pro skid plate helps protect this beast's underbelly. And for enhanced off-road performance, TRD Pro's suspension features rugged FOX^{®14} shocks.



TRD Off-Road suspension

Delivering consistent performance when the going gets rough, TRD Off-Road's Bilstein®¹⁵ shocks help steady the course. And its unique 18-in. alloy wheels come wrapped in Falken®¹³ WILDPEAK all-terrain tires to help you take on rock, dirt and mud — without losing your grip. TRD Off-Road Package is available on SR5, Limited, Platinum and 1794 Edition.



TRD Sport 20-in. wheels

Strong and lightweight, 20-in. TRD Sport alloy wheels with a matte-black finish give this rugged rig a magnetic look on wild terrain. And the TRD Sport Package also comes with a sporttuned and lowered suspension equipped with Bilstein^{®15} shocks to optimize driving dynamics. TRD Sport Package available on SR5.

AUDIO MULTIMEDIA

Amplify your drive.

Enhance every drive with an experience that's all about you. Whether enjoying the sounds of your favorite soundtrack or interacting with an interface that you're familiar with, you'll always be surrounded by comfort.



JBL[®] Premium Audio System

Immerse yourself in quality sound with Tundra's available JBL®¹⁶ Premium Audio system. A 12-speaker audio system equipped with a subwoofer, it provides phenomenal sound that amplifies every drive.



Wireless Android Auto™

Stay connected on the road. By pairing your compatible Android^{™19} phone with the audio multimedia system, Android Auto^{™20} lets you get real-time traffic alerts, make and receive phone calls, listen to your favorite soundtrack and more.





Wireless Apple CarPlay®

Bring along a familiar face. With Tundra's wireless Apple CarPlay^{®17} compatibility, you can use your compatible iPhone^{®18} with the multimedia system to get directions, make calls, send and receive messages and listen to music, all while staying focused behind the wheel.



SiriusXM® Platinum Plan 3-month trial

With a SiriusXM^{®21} 3-month Platinum Plan trial,²² you get 425+ channels, including 165+ channels in your vehicle, to listen to ad-free music, plus sports, news, comedy and more. Innovative features in the Tundra make it even easier to search, discover and listen than ever before, through personalized channel recommendations curated just "For You." Plus, the Live Sports category puts all your games and teams in one place, for easy access.

CONNECTED SERVICES

Technology that keeps up with you.

Take advantage of smarter and convenient technologies designed to simplify your everyday life.²³ Trial periods available on select models for the listed Connected Services.* 4G network dependent.



Safety Connect®

Round-the-clock help when the unexpected happens.²⁴

- ✓ Emergency Assistance Button (SOS)
- ✓ Enhanced Roadside Assistance²⁵
- ✓ Automatic Collision Notification
- ✓ Stolen Vehicle Locator²⁶



Service Connect

Being proactive to help keep your vehicle in peak condition.²⁷

- ✓ Vehicle Health Report
- ✓ Vehicle Maintenance Alert
- ✓ Maintenance Reminder



Wi-Fi Connect

Turn your Toyota into a hotspot with 4G connectivity.²⁸

✓ AT&T Hotspot

- ✓ Integrated Streaming
 - Apple Music^{®29} (separate subscription required)
 - Amazon Music³⁰ (separate subscription required)



Drive Connect

Enhanced features to get you where you need to be.³¹ (SR- and SR5-capable; subscription required)

- ✓ Destination Assist^{32,70}
- ✓ Intelligent Assistant³³
- ✓ Cloud Navigation³⁴




Remote Connect

Manage your vehicle, including remote start and much more.³⁵

- ✓ Remote Vehicle Start (if equipped)
- ✓ Unlock/Lock
- ✓ Remote Notifications
- ✓ Guest Driver
- ✓ Smartwatch Compatibility

*To view included trial details, please visit toyota.com/connected-services.





TOYOTA SAFETY SENSE™ 2.5 (TSS 2.5)

Peace of mind comes standard.

Toyota Safety Sense[™] 2.5 (TSS 2.5)³⁸ is a bundle of active safety features included on many new Toyota vehicles at no additional cost. TSS 2.5's comprehensive features create in-the-moment safety designed to help protect you and your passengers from harm.



Pre-Collision System with Pedestrian Detection³⁹



Full-Speed Range Dynamic Radar Cruise Control⁴⁰



Lane Departure Alert with Steering Assist⁴¹



Lane Tracing Assist⁴²



Automatic High Beams⁴³



Road Sign Assist⁴⁴

TUNDRA MODELS



SR Double Cab at

Available in Double Cab and CrewMax

Mechanical Features

- ✓ i-FORCE 3.4-Liter Twin-Turbo V6 - 358 hp @ 5200 rpm; 406 lb.-ft. @ 2000 rpm
- 10-speed Electronically Controlled automatic Transmission with intelligence (ECT-i)
- ✓ Rear-Wheel Drive (RWD) or 4WDemand part-time 4WD
- 18 city/23 highway/20 combined est. mpg rating (4x2);²
 17 city/23 highway/19 combined est. mpg rating (4x4)²

Exterior Features

- ✓ 18-in. styled-steel wheels
- ✓ Aluminum-reinforced composite bed
- ✓ LED headlights with Daytime Running Lights (DRL) and manual leveling adjustment

Interior Features

- Smart Key System with Push Button Start; remote keyless entry with lock, unlock, panic and tailgate release functions, and remote illuminated entry
- ✓ Fabric-trimmed seats with 4-way adjustable front seats
- Rear under-seat storage compartment with removable and adjustable partitions

Audio Multimedia

✓ 8-in. Toyota Audio Multimedia touchscreen with wireless Apple CarPlay^{®17} & Android Auto^{™20} compatibility, and SiriusXM^{®21} with 3-month Platinum Plan trial subscription²²

Connected Services

- ✓ Safety Connect[®] with up to 10-year trial.²⁴ 4G network dependent.
- Remote Connect-capable;³⁵ subscription required; select features only. 4G network dependent.
- Drive Connect-capable;³¹ subscription required.
 4G network dependent.
- Service Connect with up to 10-year trial.²⁷
 4G network dependent.
- ✓ Wi-Fi Connect with up to 3 GB within 30-day trial.²⁸ 4G network dependent.

Safety/Convenience

- ✓ Toyota Safety Sense™ 2.5 (TSS 2.5)³⁸ includes:
 Pre-Collision System with Pedestrian Detection (PCS w/PD)³⁹
- Full-Speed Range Dynamic Radar Cruise Control (DRCC)⁴⁰
- Lane Departure Alert with Steering Assist (LDA w/SA)⁴¹
- Lane Tracing Assist (LTA)⁴²

See numbered footnotes in Disclosures section.

- Automatic High Beams (AHB)⁴³
- Road Sign Assist (RSA)44
- ✓ Star Safety System™

Options and Packages

✓ SR Tow Package¹



SR5

Available in Double Cab and CrewMax

Mechanical Features

- ✓ i-FORCE 3.4-Liter Twin-Turbo V6 - 389 hp @ 5200 rpm; 479 lb.-ft. @ 2400 rpm
- Jospie Szoorpin, 479 (B.-It. @ 2400 pm)
 10-speed Electronically Controlled automatic Transmission with intelligence (ECT-i)
- Selectable driving and TOW/HAUL modes
- Towing hitch receiver and wiring harness with 4-pin/7-pin connector¹
- ✓ Integrated Trailer Brake Control (ITBC)⁹ system
- ✓ Rear-Wheel Drive (RWD) or 4WDemand part-time 4WD
- 18 city/23 highway/20 combined est. mpg rating (4x2);²
 17 city/23 highway/19 combined est. mpg rating (4x4)²

Exterior Features

- ✓ 18-in. alloy wheels
- ✓ LED fog lights
- Deck rail header and side rails with adjustable tie-down cleats and fixed tie-down points

Interior Features

- ✓ Single zone automatic climate control
- Power horizontal rear window (Double Cab) or power vertical rear window (CrewMax)
- Rear under-seat storage compartment with removable and adjustable partitions

Audio Multimedia

✓ 8-in. Toyota Audio Multimedia touchscreen with wireless Apple CarPlay^{®17} & Android Auto^{™20} compatibility, and SiriusXM^{®21} with 3-month Platinum Plan trial subscription²²

Connected Services

- ✓ Safety Connect[®] with up to 10-year trial.²⁴ 4G network dependent.
- Remote Connect-capable;³⁵ subscription required; select features only. 4G network dependent.
- Drive Connect-capable;³¹ subscription required.
 4G network dependent.
- ✓ Service Connect with up to 10-year trial.²⁷ 4G network dependent.
- Wi-Fi Connect with up to 3 GB within 30-day trial.²⁸
 4G network dependent.

Safety/Convenience

- ✓ Toyota Safety Sense[™] 2.5 (TSS 2.5)³⁸ includes:
 Pre-Collision System with Pedestrian Detection (PCS w/PD)³⁹
- Full-Speed Range Dynamic Radar Cruise Control (DRCC)⁴⁰
- Lane Departure Alert with Steering Assist (LDA w/SA)⁴¹
- Lane Tracing Assist (LTA)⁴²
- Automatic High Beams (AHB)⁴³
 Road Sign Assist (RSA)⁴⁴

Options and Packages

- ✓ TRD Sport Package
- ✓ TRD Off-Road Package
- 🗸 SX Package
 - ✓ Tow mirrors
 - ✓ Load-leveling Rear Height Control Air Suspension



Limited

Available in Double Cab and CrewMax

Mechanical Features

- ✓ i-FORCE 3.4-Liter Twin-Turbo V6
 389 hp @ 5200 rpm; 479 lb.-ft. @ 2400 rpm
- 18 city/23 highway/20 combined est. mpg rating (4x2);²
 17 city/22 highway/19 combined est. mpg rating (4x4)²

or

- i-FORCE MAX 3.4-Liter Twin-Turbo V6 Hybrid
 437 hp @ 5200 rpm; 583 lb.-ft. @ 2400 rpm
- ✓ 20 city/24 highway/22 combined est. mpg rating (4x2 Hybrid);⁴⁵ 19 city/22 highway/21 combined est. mpg rating (4x4 Hybrid)⁴⁵
- ✓ 10-speed Electronically Controlled automatic Transmission with intelligence (ECT-i)
- ✓ Selectable driving and TOW/HAUL modes
- Towing hitch receiver and wiring harness with 4-pin/7-pin connector¹
- ✓ Integrated Trailer Brake Control (ITBC)⁹ system
- ✓ Rear-Wheel Drive (RWD) or 4WDemand part-time 4WD

Exterior Features

- 🗸 20-in. alloy wheels
- ✓ Tailgate release bump switch

Interior Features

- ✓ Dual zone automatic climate control
- ✓ SofTex[®]-trimmed⁴⁶ seats; 8-way power-adjustable front seats with 2-way power-adjustable lumbar support
- ✓ Heated and ventilated front seats
- ✓ Thin-bezel auto-dimming rearview mirror with HomeLink^{®47} universal transceiver

✓ Safety Connect[®] with up to 10-year trial.²⁴

✓ Service Connect with up to 10-year trial.²⁷

✓ Remote Connect-capable;³⁵ subscription required;

✓ Wi-Fi Connect with up to 3 GB within 30-day trial.²⁸

- Pre-Collision System with Pedestrian Detection

- Lane Departure Alert with Steering Assist (LDA w/SA)41

✓ Toyota Safety Sense[™] 2.5 (TSS 2.5)³⁸ includes:

- Full-Speed Range Dynamic Radar Cruise

✓ Blind Spot Monitor (BSM)⁸ with Rear Cross-Traffic Alert (RCTA)¹⁰ and Trailer Merge Warning

✓ Load-leveling Rear Height Control Air Suspension

select features only. 4G network dependent

✓ Drive Connect-capable;³¹ subscription required.

Audio Multimedia

- ✓ 14-in. Toyota Audio Multimedia touchscreen with wireless Apple CarPlay^{®17} & Android Auto^{™20} compatibility, and SiriusXM^{®21} with 3-month Platinum Plan trial subscription²²
- ✓ 12.3-in. digital meter
 Connected Services

4G network dependent.

4G network dependent.

4G network dependent.

4G network dependent.

Safety/Convenience

(PCS w/PD)39

Control (DRCC)40

- Lane Tracing Assist (LTA)42

- Road Sign Assist (RSA)44

Options and Packages
 TRD Off-Road Package
 Nightshade Package
 Tow mirrors

- Automatic High Beams (AHB)43

TUNDRA MODELS



Platinum Available in CrewMax

Mechanical Features

- ✓ i-FORCE 3.4-Liter Twin-Turbo V6
- 389 hp @ 5200 rpm; 479 lb.-ft. @ 2400 rpm ✓ 18 city/23 highway/20 combined est. mpg rating (4x2);²
- 17 city/22 highway/19 combined est. mpg rating $(4x4)^2$ or
- ✓ i-FORCE MAX 3.4-Liter Twin-Turbo V6 Hybrid - 437 hp @ 5200 rpm; 583 lb.-ft. @ 2400 rpm
- ✓ 20 city/24 highway/22 combined est. mpg rating (4x2 Hybrid);⁴⁵ 19 city/22 highway/21 combined est. mpg rating (4x4 Hybrid)⁴⁵
- ✓ 10-speed Electronically Controlled automatic Transmission with intelligence (ECT-i)
- ✓ Rear-Wheel Drive (RWD) or 4WDemand part-time 4WD

Exterior Features

- ✓ 20-in. dark-gray-painted alloy wheels
- Premium LED headlights with LED Daytime Running Lights (DRL), sequential turn signals, auto on/off feature, and automatic leveling adjustment
- ✓ Power tilt/slide panoramic roof with power sunshade

Interior Features

- ✓ 12-speaker JBL^{®16} Premium Audio
- ✓ 12.3-in. digital meter
- Leather-trimmed seats; 10-way power-adjustable front seats with 4-way power-adjustable lumbar support
- ✓ Heated and ventilated front and rear seats

Audio Multimedia

✓ 14-in. Toyota Audio Multimedia touchscreen with wireless Apple CarPlay®¹⁷ & Android Auto^{™20} compatibility, and SiriusXM®²¹ with 3-month Platinum Plan trial subscription²²

Connected Services

- ✓ Safety Connect[®] with up to 10-year trial.²⁴
 4G network dependent.
- Remote Connect-capable;³⁵ subscription required; select features only. 4G network dependent.
- Drive Connect-capable;³¹ subscription required.
 4G network dependent.
- Service Connect with up to 10-year trial.²⁷
 4G network dependent.
- Wi-Fi Connect with up to 3 GB within 30-day trial.²⁸
 4G network dependent.

Safety/Convenience

- ✓ Toyota Safety Sense™ 2.5 (TSS 2.5)³⁸ includes:
- Pre-Collision System with Pedestrian Detection (PCS w/PD)³⁹
- Full-Speed Range Dynamic Radar Cruise Control (DRCC)⁴⁰
- Lane Departure Alert with Steering Assist (LDA w/SA)⁴¹
- Lane Tracing Assist (LTA)⁴²
- Automatic High Beams (AHB)⁴³
- Road Sign Assist (RSA)44
- ✓ Trailer Backup Guide with Straight Path Assist (SPA)⁷
- ✓ Panoramic View Monitor (PVM)⁶

Options and Packages

- ✓ TRD Off-Road Package
- ✓ Load-leveling Rear Height Control Air Suspension with AVS
- Tow mirrors
- ✓ 10-in. color Head-Up Display

See numbered footnotes in Disclosures section.



1794 Edition

Available in CrewMax

Mechanical Features

✓ i-FORCE 3.4-Liter Twin-Turbo V6 - 389 hp @ 5200 rpm; 479 lb.-ft. @ 2400 rpm

✓ 18 city/23 highway/20 combined est. mpg rating (4x2),² 17 city/22 highway/19 combined est. mpg rating (4x4)² or

- ✓ i-FORCE MAX 3.4-Liter Twin-Turbo V6 Hybrid - 437 hp @ 5200 rpm; 583 lb.-ft. @ 2400 rpm
- ✓ 20 city/24 highway/22 combined est. mpg rating (4x2 Hybrid);⁴⁵ 19 city/22 highway/21 combined est. mpg rating (4x4 Hybrid)⁴⁵
- ✓ 10-speed Electronically Controlled automatic Transmission with intelligence (ECT-i)
- ✓ Rear-Wheel Drive (RWD) or 4WDemand part-time 4WD

Exterior Features

- ✓ 20-in. machined-finish alloy wheels
- Premium LED headlights with LED Daytime Running Lights (DRL), sequential turn signals, auto on/off feature, and automatic leveling adjustment
- ✓ Power tilt/slide panoramic roof with power sunshade

Interior Features

- ✓ 12-speaker JBL^{®16} Premium Audio
- ✓ 12.3-in. digital meter
- Leather-trimmed seats; 10-way power-adjustable front seats with 4-way power-adjustable lumbar support
- Heated and ventilated front and rear seats

Audio Multimedia

✓ 14-in. Toyota Audio Multimedia touchscreen with wireless Apple CarPlay^{®17} & Android Auto^{™20} compatibility, and SiriusXM^{®21} with 3-month Platinum Plan trial subscription²²

Connected Services

- ✓ Safety Connect[®] with up to 10-year trial.²⁴ 4G network dependent.
- Remote Connect-capable;³⁵ subscription required; select features only. 4G network dependent.
- Drive Connect-capable;³¹ subscription required.
 4G network dependent.
- Service Connect with up to 10-year trial.²⁷
 4G network dependent.
- ✓ Wi-Fi Connect with up to 3 GB within 30-day trial.²⁸ 4G network dependent.

Safety/Convenience

- ✓ Toyota Safety Sense™ 2.5 (TSS 2.5)³⁸ includes:
 Pre-Collision System with Pedestrian Detection (PCS w/PD)³⁹
- Full-Speed Range Dynamic Radar Cruise Control (DRCC)⁴⁰
- Lane Departure Alert with Steering Assist (LDA w/SA)⁴¹
- Lane Tracing Assist (LTA)⁴²
- Automatic High Beams (AHB)43
- Road Sign Assist (RSA)44
- ✓ Trailer Backup Guide with Straight Path Assist (SPA)⁷
 ✓ Panoramic View Monitor (PVM)⁶

Options and Packages

- ✓ Limited Edition Package
- ✓ TRD Off-Road Package
- ✓ Load-leveling Rear Height Control Air Suspension with AVS
- ✓ Tow mirrors
- ✓ 10-in. color Head-Up Display



TRD Pro Available in CrewMax

Mechanical Features

- ✓ i-FORCE MAX 3.4-Liter Twin-Turbo V6 Hybrid - 437 hp @ 5200 rpm; 583 lb.-ft. @ 2400 rpm
- ✓ 18 city/20 highway/19 combined est. mpg rating (4x4 Hybrid)⁴⁵
- ✓ 10-speed Electronically Controlled automatic Transmission with intelligence (ECT-i)
- ✓ 4WDemand part-time 4WD
- ✓ Electronically controlled locking rear differential
- ✓ Multi-Terrain Select (MTS), Crawl Control (CRAWL),⁴ and Downhill Assist Control (DAC)⁴⁸
- ✓ TRD Pro off-road suspension with 1.1-in. front lift and 2.5-in. FOX^{®14} Internal Bypass shocks³

Exterior Features

- ✓ 18-in. forged-aluminum BBS^{®12} wheels with P285/65R18 Falken^{®13} WILDPEAK all-terrain tires
- ✓ Heritage-inspired "TOYOTA" grille with LED light bar
- ✓ LED marker lights

Interior Features

✓ 12.3-in. digital meter

Audio Multimedia

Connected Services

4G network dependent.

4G network dependent

4G network dependent.

4G network dependent.

Safety/Convenience

(PCS w/PD)39

Control (DRCC)40

- Lane Tracing Assist (LTA)4

- Road Sign Assist (RSA)44

✓ Blind Spot Monitor (BSM)⁸

Options and Packages

✓ Tow mirrors

✓ Multi-Terrain Monitor (MTM)⁵

- Automatic High Beams (AHB)43

✓ 12-speaker JBL^{®16} Premium Audio

✓ TRD aluminum front skid plate and Xply™ Armor high-strength engine, fuel tank and transfer case undercovers

 TRD Pro SofTex®-trimmed⁴⁶ seats with contrast stitching and "technical camo" pattern inserts:

✓ 14-in. Toyota Audio Multimedia touchscreen with wireless

Apple CarPlay^{®17} & Android Auto^{™20} compatibility, and SiriusXM^{®21} with 3-month Platinum Plan trial subscription²²

8-way power-adjustable front seats with

2-way power-adjustable lumbar support

✓ Safety Connect[®] with up to 10-year trial.²⁴

✓ Service Connect with up to 10-year trial.²⁷

✓ Remote Connect-capable;³⁵ subscription required;

✓ Wi-Fi Connect with up to 3 GB within 30-day trial.²⁸

- Pre-Collision System with Pedestrian Detection

- Lane Departure Alert with Steering Assist (LDA w/SA)⁴¹

For additional information on TRD Pro.

please visit toyota.com/tundra

✓ Toyota Safety Sense™ 2.5 (TSS 2.5)³⁸ includes:

- Full-Speed Range Dynamic Radar Cruise

select features only. 4G network dependent.

✓ Drive Connect-capable;³¹ subscription required.

✓ Power tilt/slide panoramic roof with power sunshade

TUNDRA MODELS



Capstone

Available in CrewMax

Mechanical Features

- i-FORCE MAX 3.4-Liter Twin-Turbo V6 Hybrid
 437 hp @ 5200 rpm; 583 lb.-ft. @ 2400 rpm
- 19 city/22 highway/21 combined est. mpg rating (4x4 Hybrid)⁴⁵
- I0-speed Electronically Controlled automatic Transmission with intelligence (ECT-i)
- ✓ 4WDemand part-time 4WD

Exterior Features

- ✓ 22-in. chrome- and machined-finish alloy wheels
- Premium LED headlights with chrome trim, LED Daytime Running Lights (DRL), sequential turn signals, auto on/off feature, and automatic leveling adjustment
- ✓ Power tilt/slide panoramic roof with power sunshade
- ✓ Power running boards and BedStep^{®49}

Interior Features

- ✓ 12-speaker JBL^{®16} Premium Audio
- ✓ 12.3-in. digital meter
- ✓ 10-in. color Head-Up Display (HUD)
- Semi-aniline leather-trimmed seats with premium contrast stitching; 10-way power-adjustable driver and front passenger seats with 4-way power-adjustable lumbar support
- \checkmark Heated and ventilated front and rear seats

Audio Multimedia

 ✓ 14-in. Toyota Audio Multimedia with wireless Apple CarPlay^{®17} & Android Auto^{™20} compatibility, and SiriusXM^{®21} with 3-month Platinum Plan trial subscription²²

Connected Services

- ✓ Safety Connect[®] with up to 10-year trial.²⁴ 4G network dependent.
- Remote Connect-capable;³⁵ subscription required; select features only. 4G network dependent.
- Drive Connect-capable;³¹ subscription required.
 4G network dependent.
- ✓ Service Connect with up to 10-year trial.²⁷ 4G network dependent.
- Wi-Fi Connect with up to 3 GB within 30-day trial.²⁸
 4G network dependent.

Safety/Convenience

- ✓ Toyota Safety Sense™ 2.5 (TSS 2.5)³⁸ includes:
 Pre-Collision System with Pedestrian
 - Detection (PCS w/PD)³⁹
 - Full-Speed Range Dynamic Radar Cruise
 - Control (DRCC)⁴⁰
 - Lane Departure Alert with Steering Assist (LDA w/SA) $^{\rm 41}$ Lane Tracing Assist (LTA) $^{\rm 42}$
 - Automatic High Beams (AHB)43
- Road Sign Assist (RSA)44
- ✓ Trailer Backup Guide with Straight Path Assist (SPA)⁷
- ✓ Panoramic View Monitor (PVM)⁶

Options and Packages

- ✓ Load-leveling Rear Height Control Air Suspension with AVS
- ✓ Tow mirrors

TUNDRA COLORS



Midnight Black Metallic



Terra



Celestial Silver Metallic



Smoked Mesquite



Supersonic Red⁵⁰





Blueprint



Lunar Rock




Ice Cap

TUNDRA TRIMS

SR fabric shown in Black









Boulder

Platinum premium leather trim shown in Black









Rich Cream

Limited SofTex®46 trim shown in Black





Boulder

1794 Limited Edition premium leather trim shown in Rustic Cedar





Magnetic Gray Metallic



Solar Octane⁵⁰

TRD Pro SofTex®46 trim shown in Black





Cockpit Red

Capstone premium semi-aniline leather trim shown in Black and White





18-in. styled-steel wheels



18-in. silver-painted alloy wheels



20-in. gray-painted and machined-finish alloy wheels



20-in. dark-gray-painted alloy wheels



20-in. machined-finish alloy wheels



TRD Pro: 18-in. black forged-aluminum BBS®12 wheels with TRD center caps



TRD Sport: 20-in. matte-black alloy wheels with TRD center caps



TRD Off-Road: 20-in. matte-black alloy wheels with TRD center caps



Nightshade: 20-in. matte-black alloy wheels with Toyota center caps



TRD Off-Road: 18-in. black-painted and machined-finish alloy wheels*



22-in. dark chrome and machined-finish alloy wheels

TUNDRA ACCESSORIES

This is a great way to add extra personality to your Tundra. Not every accessory is available in your area, so for a complete list of accessories, go to toyota.com/tundra/accessories.




Exhaust tips — black or chrome



TRD Off-Road: 20-in. black alloy wheels



TRD cast-aluminum running boards



Swing-out storage boxes



Tailgate insert — black or chrome



Predator tube step



Console Vault[®] safe



3-in. Suspension Lift Kit^{75,77}



Bed extender³⁷

WARRANTIES

Every Toyota Car, Truck and SUV is built to exceptional standards. And that's not idle boasting. We back it up with these Limited Warranty Coverages: Basic: 36 months/36,000 miles (all components other than normal wear and maintenance items).

Hybrid-Related Component Coverage: Hybrid-related components, including the battery control module, hybrid control module and inverter with converter, are covered for 8 years/100,000 miles. Refer to applicable *Warranty and Maintenance Guide* for details.

Hybrid Battery: HV battery is covered for 10 years or 150,000 miles, whichever comes first. Warranty coverage is subject to terms and conditions. Refer to applicable Warranty and Maintenance Guide for details.

Powertrain: 60 months/60,000 miles (engine, transmission/transaxle, drive system, seatbelts and airbags).

Rust-Through: 60 months/unlimited miles (corrosion perforation of sheet metal). Emissions: Coverages vary under Federal and California regulations. Refer to applicable Warranty and Maintenance Guide for details. Accessories: For Genuine Toyota Accessories purchased at the time of the new vehicle purchase, the Toyota Accessory Warranty coverage is in effect for 36 months/36,000 miles from the vehicle's in-service date, which is the same coverage as the Toyota New Vehicle Limited Warranty.

For Genuine Toyota Accessories purchased after the new vehicle purchase the coverage is 12 months, regardless of mileage, from the date the accessory was installed on the vehicle, or the remainder of any applicable new vehicle warranty, whichever provides greater coverage.

You may be eligible for transportation assistance if it's necessary that your vehicle be kept overnight for repairs covered under warranty. Please see your authorized Toyota dealership for further details.

For complete details about Toyota's warranties, please visit www.toyota.com, refer to the applicable *Warranty and Maintenance Guide* or see your Toyota dealer.

TUNDRA FEATURES⁵¹

Exterior	SR	SR5	Limited	Platinum	1794 Edition	TRD Pro	Capstone
Aluminum-reinforced composite bed construction	S	S	S	S	S	S	S
Deck rail header	S						
Deck rail system ⁵² with four adjustable tie-down cleats and fxed cargo bed tie-down points		S	S	S	S	S	S
120V/400W⁵³ bed-mounted AC power outlet and LED bed lights		Р	Р	S	S	S	S
Tailgate release bump switch, located in driver's-side taillight			S	S	S	S	S
"TUNDRA" stamped easy lower and lift tailgate with smart switch release	S	S	S	S	S		S
"TRD PRO" stamped easy lower and lift tailgate with smart switch release						S	
LED headlights with Daytime Running Lights (DRL), auto on/off feature, and manual leveling adjustment	S	S	S				
Premium LED headlights with chrome trim, LED Daytime Running Lights (DRL), sequential turn signals, auto on/off feature, and automatic leveling adjustment			Р	S	S		S
Premium LED headlights with black trim, LED Daytime Running Lights (DRL), sequential turn signals, and automatic leveling adjustment						S	
LED fog lights		S	S	S	S	S	S
TRD Pro LED light bar						S	
TRD Pro LED marker lights						S	
LED taillights	S	S	S				
Premium LED taillights with sequential turn signals				S	S	S	S
LED center high-mount stop light (CHMSL) with integrated cargo lights	S	S	S	S	S	S	S
LED Trailer Reverse Assist (TRA) light	S	S	S	S	S	S	S
Power horizontal rear window with defogger and privacy glass (Double Cab only)	S	S	S				
Power vertical rear window with defogger and privacy glass (CrewMax only)	S	S	S	S	S	S	S
Acoustic laminated windshield			S	S	S	S	
Acoustic laminated windshield and side windows							S
Washer-linked variable intermittent windshield wipers	S	S	S			S	
Rain-sensing washer-linked variable intermittent windshield wipers				S	S		S
Heated power outside mirrors	S	S					
Heated power auto-dimming outside mirrors with turn signal and blind spot warning indicators, and reverse tilt-down feature		Р	S	S	S	s	S
Black heated power auto-dimming outside tow mirrors with turn signal and blind spot warning indicators, ⁸ and power-folding and power-extend features		0	0	0	0	0	0
Front door handles with touch-sensor lock/unlock feature	S	S	S	S	S	S	S
Power running boards and BedStep®49				0	0		S
TRD Pro dual black exhaust tips						S	
Styling							
Black horizontal-bar grille with black surround	S						
Black horizontal-bar grille with color-keyed surround		S					
Black TRD honeycomb-style grille with chrome surround (TRD Off-Road Package)		Р					
Black TRD honeycomb-style grille with color-keyed surround (TRD Off-Road Package)			Р				
Black TRD honeycomb-style grille with color-keyed surround (TRD Sport Package)		Р					
Gray-painted horizontal-bar grille with satin chrome surround			S				
Gray-painted TRD honeycomb-style grille with dark chrome surround (TRD Off-Road Package)				Р			
Dark chrome-accented mesh grille with dark chrome surround				S			
Chrome-accented mesh grille with chrome surround					S		
Gray-painted TRD honeycomb-style grille with chrome surround (TRD Off-Road Package)					Р		
Black "TOYOTA" heritage grille with integrated light bar, amber marker lights, and color-keyed surround						S	
Dark chrome-accented mesh grille with color-keyed surround							S
Gloss-black-painted A-pillar ⁶⁹		S	S	S	S	S	S
Black roof-mounted shark-fin antenna	S	S	S	S	S	S	S
Black door handles, window molding, mirror caps and tailgate spoiler	S						
Chrome "TUNDRA" and "SR5" door badges; black door handles, window molding, mirror caps, tailgate spoiler and overfenders		S					
Chrome "TUNDRA" and "LIMITED" door badges, door handles and window molding; color-keyed mirror caps and tailgate spoiler; gray-painted overfenders			S				
Black grille, overfenders and rear bumper; gloss-black outside mirrors, window molding and tailgate handle; gloss-black and body-color door handles; semi-black "TUNDRA" door badge and "4x4" badge (if equipped); black 20-in. alloy wheels (Nightshade Package)			Р				
Black grille, overfenders and rear bumper; gloss-black outside mirrors, window molding and tailgate handle; semi-black "TUNDRA" door badge and "4x4" badge (if equipped); gloss-black and body-color door handles; black 20-in. TRD Off-Road alloy wheels (TRD Off-Road Package)			Ρ				
Gloss-black "PLATINUM" door badge and garnish, window molding, tailgate spoiler and overfenders; color-keyed door handles and mirror caps				S			
Chrome "1794 EDITION" door badge and garnish, door handles, window molding and mirror caps; color-keyed tailgate spoiler; gray-painted overfenders				J	S		

mirror caps; color-keyed tailgate spoiler; gray-painted overfenders "TRD PRO" hood badge; black door handles, window molding and mirror caps; black "technical camo" grained tailgate spoiler and overfenders with marker lights

S

See numbered footnotes in Disclosures section.

TUNDRA FEATURES

Styling (continued)	SR	SR5	Limited	Platinum	1794 Edition	TRD Pro	Capstone
TRD aluminum front skid plate with red-painted front coil springs and stabilizer bar	511	51(5	Linited	rtatinani	In 94 Edition	S	capstone
Chrome "CAPSTONE" door badge and garnish, door handles, window molding and mirror caps;						-	
color-keyed tailgate spoiler and overfenders							S
Front and rear mudguards		Р	Р	Р	Р	S	
"TRD OFF-ROAD" bedside decals		Р	Р	Р	Р		
"TRD SPORT" bedside decals		Р					
Interior							
	S	S					
Fabric-trimmed seats; 4-way manual adjustable driver and front passenger seats SofTex®-trimmed seats; ⁴⁶ 8-way power-adjustable driver and front passenger seats with	2	2					
2-way power-adjustable lumbar support		Р	S				
TRD Pro SofTex®-trimmed ⁴⁶ seats with contrast stitching and "technical camo" pattern inserts; 8-way power-adjustable driver and front passenger seats with 2-way power-adjustable lumbar support						S	
Leather-trimmed seats with premium contrast stitching; 10-way power-adjustable driver and front passenger seats with 4-way power-adjustable lumbar support				S	S		
Semi-aniline leather-trimmed seats with premium contrast stitching; 10-way power-adjustable							
driver and front passenger seats with 4-way power-adjustable lumbar support			<u>,</u>	<u>,</u>	S	S	S S
Driver's-seat memory function Heated front seats		Р	S	S	5	5	5
Heated and ventilated front seats		P	S			S	
Heated and ventilated front seats			3	S	S	3	S
60/40 split, folding rear seat	S	S		5	5		5
60/40 split, folding rear seat with center armrest and cup holders	-	-	S	S	S	S	S
Rear under-seat storage compartment with removable and adjustable partitions (gas models only)	S	S	S	S	S		
Smart Key System with Push Button Start; remote keyless entry with lock, unlock, panic and							
tailgate release functions, and remote illuminated entry	S	S	S	S	S	S	S
Combination meter with analog gauges and 4.2-in. color TFT Multi-Information Display (MID)	c	S	S				
with fuel economy, Driver Assist, vehicle/trip information, and warning messages 12.3-in. digital meter with selectable gauge display screens and fuel economy, Driver Assist,	S	5	2				
vehicle/trip information, and warning messages			S	S	S	S	S
10-in. color Head-Up Display (HUD) with speedometer, navigation ⁵⁴ and Hybrid System Indicator				Р	Р		S
Backup camera ⁵⁵ with projected path	S	S	S	S	S	S	S
Panoramic View Monitor (PVM) ⁶ with cameras		Р	Р	S	S		S
Drive Mode Select (DMS) switch and dial		S	S	S	S	S	S
Single zone automatic climate control with air filtration	S	S					
Dual zone automatic climate control with air filtration and individual temperature settings		Р	S	s	s	s	S
for driver and front passenger Rear-seat air vents (CrewMax only)	S	S	S	S	S	S	S
Polyurethane manual tilt/telescopic steering wheel with phone, audio, display/infotainment,	5	5		5	J	5	5
and Driver Assist controls	S	S					
Leather-wrapped manual tilt/telescopic steering wheel with phone, audio, display/infotainment,							
and Driver Assist controls		Р	S				
Leather-wrapped power tilt/telescopic steering wheel with phone, audio, display/infotainment, and Driver Assist controls				S	S		S
TRD Pro leather-wrapped manual tilt/telescopic steering wheel with TRD badge, red center stripe, and phone, audio, display/infotainment, and Driver Assist controls						S	
Heated steering wheel		Р	Р	S	S		S
Fixed center console with gated shift lever, driving controls, four cup holders, and center storage bin	S	S	S	S	S	S	S
Three USB ports ⁵⁶ (front)	S	S	S				
Five USB ports ⁵⁶ (three front; two rear)			Р	S	S	S	S
Front 12V ⁵⁷ auxiliary power outlet	S	S	S	S	S	S	S
120V/400W ⁵³ rear-seat AC power outlet		Р	Р	S	S	S	S
Qi-compatible wireless smartphone charging ⁵⁸ with charge indicator light			Р	S	S	S	S
Power tilt/slide moonroof with sliding sunshade (Double Cab only)			0				
Power tilt/slide panoramic roof with power sunshade (CrewMax only)			0	S	S	S	S
Power windows with one-touch auto up/down and jam protection	S	S	S	S	S	S	S S
Rear-door sunshades Day/night rearview mirror	S	S		S	S		5
Day/night rearview mirror Thin-bezel auto-dimming rearview mirror with HomeLink®47 universal transceiver	3	3	S			S	
Digital display auto-dimming rearview mirror with compass and HomeLink ⁴⁴⁷ universal transceiver			P	S	S	5	S
Overhead console with rear window control, sunglasses storage and Safety Connect®24	S	S	S	S	S	S	S
Front and rear assist grips	S	S	S	S	S	s	S
Front and rear LED maplights	S	S	S	S	S	S	S
Illuminated center console storage bin and glove box				S	S	S	S
Instrument panel and door ambient lighting, illuminated driver and passenger footwells,							
and front- and rear-door LED pocket lights				S	S		S
"PLATINUM" instrument panel badge				S			
American walnut wood-grain interior trim with laser-etched "1794 EDITION" instrument panel badge					S	_	
TRD Pro "TOYOTA" heritage instrument panel badge						S	

TUNDRA FEATURES

Interior (contin	nued)	SR	SR5	Limited	Platinum	1794 Edition	TRD Pro	Capstone
Dark American wa and metal speake	ılnut wood-grain interior trim with backlit "CAPSTONE" instrument panel badge r grilles							S
Soft-touch instrun	nent panel, center console and door surfaces			S	S	S	S	S
Leather-wrapped	shift knob			S	S	S		S
TRD leather-wrap	ped shift knob		Р	Р	Р	Р		
TRD Pro red-stripe	ed leather-wrapped shift knob						S	
Red TRD engine st	tart button		Р	Р	Р	Р	S	
Aluminum sport p	edals		Р	Р	Р	Р	S	
1794 Edition all-w	eather floor mats ⁵⁹					S		
TRD Pro all-weath							S	
Capstone floor ma	ats ⁵⁹							S
Safety and C	Convenience							
Full-Speed Range	se™ 2.5 (TSS 2.5): ³⁸ Pre-Collision System with Pedestrian Detection (PCS w/PD), ³⁹ • Dynamic Radar Cruise Control (DRCC), ⁴⁰ Lane Departure Alert with Steering 4 ¹ Lane Tracing Assist (LTA), ⁴² Automatic High Beams (AHB), ⁴³ Road Sign Assist (RSA) ⁴⁴	S	S	S	S	S	S	s
	or (BSM) ⁸ with Rear Cross-Traffic Alert (RCTA) ¹⁰ and Trailer Merge Warning		Р	S	S	S	S	S
	rking Assist with Automatic Braking (PA w/AB) ⁶⁰		P	S	S	S	S	S
	itor System (TPMS) ⁶¹	S	S	s	s	s	s	s
	s ^{f2} including driver and passenger side, knee and curtain airbags	S	S	S	S	S	S	S
	assenger active headrests ⁶³	S	S	S	S	S	S	S
	-	3	3	3	3	3	3	3
	for all seating positions; driver-side Emergency Locking Retractor (ELR) nergency Locking Retractor (ALR/ELR) on all passenger seatbelts	S	S	S	S	S	S	S
LATCH (Lower And second-row rear s	chors and Tethers for CHildren) includes lower anchors on all outboard	S	S	S	S	S	S	S
		S	S	S	S	S	S	S
Child-protector re	ear door locks and power window lockout control	2	3	3	2	3	2	3
STAR SAFETY SYSTEM	Star Safety System™ — includes Vehicle Stability Control (VSC) ⁶⁴ Traction Control (TRAC), Anti-lock Brake System (ABS) with Electronic Brake-force Distribution (EBD), Brake Assist (BA) ⁶⁵ and Smart Stop Technology® (SST) ⁶⁶	S	S	S	S	S	S	S
Drive-Start Contro	bl (DSC)	S	S	S	S	S	S	S
Hill Start Assist Co	ontrol (HAC) ⁶⁷	S	S	S	S	S	S	S
Audio Multii	media							
Auto™20 & Apple C	o Multimedia touchscreen with 6-speaker audio system, wireless Android CarPlay®™ compatible, SiriusXM®™ with 3-month Platinum Plan trial.²² udio-multimedia for details.	S	S					
8-in. Toyota Audio Auto ^{™20} & Apple C) Multimedia touchscreen with 9-speaker audio system, wireless Android CarPlay®17 compatible, SiriusXM®21 with 3-month Platinum Plan trial.22							
14-in. Toyota Audi	udio-multimedia for details. o Multimedia touchscreen with 6-speaker audio system, wireless Android	S	S					
	CarPlay®17 compatible, SiriusXM®21 with 3-month Platinum Plan trial.22 udio-multimedia for details.		Р	S				
Auto™20 & Apple C	o Multimedia touchscreen with 9-speaker audio system, wireless Android CarPlay®17 compatible, SiriusXM®21 with 3-month Platinum Plan trial.22 udio-multimedia for details.		Р	S				
14-in. Toyota Audi	o Multimedia touchscreen with 12 JBL® ¹⁶ speakers including subwoofer and amplifier,							
	Auto™2® & Apple CarPlay®17 compatible, SiriusXM®21 with 3-month Platinum Plan trial.22 udio-multimedia for details.			Р	S	S	S	S
Connected S	Services ²³							
Automatic Collisio	- includes Emergency Assistance button, Enhanced Roadside Assistance, ²⁵ on Notification, and Stolen Vehicle Locator. ²⁶ Subscription required.							
Wi-Fi Connect ²⁸ —	Lincluded?4 4G network dependent. - with AT&T Wi-Fi hotspot and Integrated Streaming (Apple Music®29 and	S	S	S	S	S	S	S
30-day or 3 GB tria	compatibility. 1-month Integrated Streaming trial for music services. Up to al on Wi-Fi hotspot. ²⁸ 4G network dependent.	0	0	0	0	0	0	0
	with up to 10-year trial ²⁷ — receive personalized maintenance updates n reports. Subscription required. ²⁷ 4G network dependent.	S	S	S	S	S	S	S
smartwatch. Allow parked location, c	⁵ — remotely interact with your vehicle through the Toyota app ⁶⁸ via your ving you to lock/unlock doors, start and stop the vehicle, locate your last check vehicle status and monitor guest drivers. Subscription required. network dependent.	S	S	S	S	S	S	S
Drive Connect ³¹ —	- includes Cloud Navigation ³⁴ with Google Points of Interest (POI) data, Intelligent		2	5	5	5	5	5
	y, Toyota, and Destination Assist. ³² 1-year trial included with 14-in. Toyota Audio Multimedia subscription with 8-in. Toyota Audio Multimedia system. ⁷⁰ 4G network dependent.	0	0	0	0	0	0	0

Mechanical/Performance	SR	SR5	Limited	Platinum	1794 Edition	TRD Pro	Capston
Double Cab with 6.5-ft. Standard Bed	A	А	А				
Double Cab with 8.1-ft. Long Bed	A	A	A				
CrewMax with 5.5-ft. Short Bed	A	A	А	А	А	А	А
CrewMax with 6.5-ft. Standard Bed	7.	A	A	A	A	7.	7.
PERFORMANCE							
-FORCE 3.4L Twin-Turbo V6; 358 hp @ 5200 rpm; 406 lbft. @ 2000 rpm	S						
-FORCE 3.4L Twin-Turbo V6; 389 hp @ 5200 rpm; 479 lbft. @ 2400 rpm	2	S	S	S	S		
-FORCE MAX 3.4L Twin-Turbo V6 Hybrid; 437 hp @ 5200 rpm; 583 lbft. @ 2400 rpm		-	0	0	0	S	S
ILEAGE ESTIMATES (mpg city/highway/combined)							
FORCE 3.4L-T V6 $4x2^2$	18/23/20	18/23/20	18/23/20	18/23/20	18/23/20		
FORCE 3.4L-T V6 4x4 ²	17/23/19	17/23/19	17/22/19	17/22/19	17/22/19		
-FORCE MAX 3.4L-T V6 4x2 ⁴⁵	,==,.=	,==,.=	20/24/22	20/24/22	20/24/22		
-FORCE MAX 3.4L-T V6 4x445			19/22/21	19/22/21	19/22/21	18/20/19	19/22/2
INGINE				, ,			
24-valve DOHC aluminum cylinder heads with Dual Variable Valve Timing with intelligence (VVT-i);							
445 c.c. aluminum engine block, 85.5 x 100 (mm.) bore x stroke, 10.4:1 compression ratio	S	S	S	S	S	S	S
win turbochargers with electric wastegate valve actuators and water-cooled intercooler	S	S	S	S	S	S	S
D-4ST direct-injection and port-injection fuel system	S	S	S	S	S	S	S
Conventional 12V starter	S	S	S	S	S	S	S
itop and Start Engine System (S&S) ⁷¹	S	S	S	S	S		
itainless steel exhaust system	S	S	S	S	S	S	S
ico, Normal and Sport driving modes		S	S	S	S	S	S
co, Comfort, Normal, Sport S, Sport S+ and Custom driving modes				Р	Р		Р
MISSION RATING							
ow Emission Vehicle III (LEV-III)	S	S	S	S	S	S	S
RANSMISSION							
0-speed Electronically Controlled automatic Transmission with intelligence (ECT-i), equential shift mode, and uphill/downhill shift logic	S	S	S	S	S	S	S
IYBRID SYSTEM							
Parallel hybrid system with permanent magnet synchronous motor/generator; electric motor power:							
18 hp (36 kW); torque: 184 lbft. (250 N•m)			0	0	0	S	S
288V sealed Nickel-Metal Hydride (Ni-MH) battery with 1.87 kWh capacity			0	0	0	S	S
DRIVETRAIN							
Rear-Wheel Drive (RWD) with Automatic Limited-Slip Differential (Auto LSD) ⁷²	S	S	S	S	S		
WDemand part-time 4-Wheel Drive with electronically controlled 2-speed transfer case high/low range) and Automatic Limited-Slip Differential (Auto LSD) ⁷²	0	0	0	0	0	S	S
lectronically controlled locking rear differential		Р	Р		Р	S	
SODY AND FRAME							
ully boxed high-strength steel ladder frame with hydraulic cab mounts	S	S	S	S	S	S	S
Jltra high-strength steel cabin construction with aluminum hood and front door panels	S	S	S	S	S	S	S
Active aero front spoiler			S	S	S		S
Active grille shutters		S	S	S	S	S	S
SUSPENSION							
ndependent double-wishbone front suspension; coil spring multi-link rear suspension	S	S	S	S	S	S	S
'RD sport-tuned and lowered suspension with Bilstein®15 shocks		Р					
RD off-road suspension with Bilstein®15 shocks		Р	Р	Р	Р		
RD Pro off-road suspension with 1.1-in. front lift, 2.5-in. FOX ^{®14} Internal Bypass coil-overs and ear remote-reservoir shocks, and TRD Pro front stabilizer bar						S	
Adaptive Variable Suspension (AVS) system				Р	Р	3	0
.oad-leveling Rear Height Control Air Suspension		0	0	P	P		0
TEERING		2	2				0
ectric Power Steering (EPS); power-assisted rack-and-pinion	S	S	S	S	S	S	S
RAKES	5	5	5	5	5	5	5
RARES Power-assisted ventilated 13.9-in. front disc brakes with opposed dual-piston brake calipers;							
entilated 13.6-in. rear disc brakes with single-piston calipers	S	S	S	S	S	S	S
lectric Parking Brake (EPB) ⁷³	S	S	S	S	S	S	S
lectronically Controlled Braking (ECB) system	S	S	S	S	S		
ectronically Controlled Braking (ECB) system with integrated regenerative braking (hybrid only)			0	0	0	S	S
UEL TANK							
2.5 gallons	S	S					

TOWING ¹	SR	SR5	Limited	Platinum	1794 Edition	TRD Pro	Capston
Class-IV towing hitch receiver and wiring harness with 7-pin/4-pin connector ¹	Р	S	S	S	S	S	S
Trailer-Sway Control (TSC) ⁷⁴	S	S	S	S	S	S	S
Integrated Trailer Brake Controller (ITBC) ⁹ with Multi-Information Display (MID) screen and trailer brake type, gain and manual trailer brake output controls		S	S	S	S	S	S
TOW/HAUL driving modes		S	S	S	S	S	S
Trailer Backup Guide system with Straight Path Assist (SPA) ⁷		Р	Р	S	S		S
OFF-HIGHWAY							
Engine and body undercovers	S	S	S	S	S	S	S
Multi-Terrain Select (MTS), Crawl Control (CRAWL) ⁴ and Downhill Assist Control (DAC) ⁴⁸		Р	Р	Р	Р	S	
Multi-Terrain Monitor (MTM) ⁵ with selectable front, side and rear views		Р	Р	Р	Р	S	
Xply™ Armor high-strength engine, fuel tank and transfer case undercovers		Р	Р	Р	Р	S	
TRD aluminum front skid plate						S	
All-terrain tires		Р	Р	Р	Р	S	
WHEELS							
18-in. styled-steel wheels and P245/75R18 all-season tires	S						
18-in. silver-painted alloy wheels		S					
18-in. TRD Off-Road black-painted and machined-finish alloy wheels		Р					
20-in. TRD Sport matte-black alloy wheels with TRD center caps		Р					
20-in. gray-painted and machined-finish alloy wheels			S				
20-in. TRD Off-Road matte-black alloy wheels with TRD center caps			Р	Р	Р		
20-in. dark-gray-painted alloy wheels				S			
20-in. machined-finish alloy wheels					S		
18-in. TRD Pro matte-black forged-aluminum BBS®12 wheels with TRD center caps						S	
22-in. chrome- and machined-finish alloy wheels							S
TIRES							
245/75R18 all-season tires	S						
265/70R18 all-season tires		S					
265/60R20 all-season tires		Р	S	S	S		
265/50R22 all-season tires							S
265/70R18 Michelin® LTX Trail all-terrain tires (TRD Off-Road Package)		Р					
265/60R20 Falken®13 WILDPEAK all-terrain tires (TRD Off-Road Package)			Р	Р	Р		
285/65R18 Falken®13 WILDPEAK all-terrain tires (TRD Pro)						S	
Spare — full-size mounted under body	S	S	S	S	S	S	S

Dimensions	Double Cab 6.5-ft. Standard Bed	Double Cab 8.1-ft. Long Bed	CrewMax 5.5-ft. Short Bed	CrewMax 6.5-ft. Standard Bed
EXTERIOR DIMENSIONS (in.)				
Overall height	78.0	78.0	78.0	78.0
Overall width TRD Pro	80.2	80.2	80.2 81.6	80.2
Overall length	233.6	252.5	233.6	245.6
Wheelbase	145.7	164.6	145.7	157.7
Track width (front/rear) TRD Pro	68.4/68.4	68.4/68.4	68.4/68.4 69.4/69.4	68.4/68.4
Inside bed length	77.6	96.5	65.6	77.6
Inside bed width	58.7	58.7	58.7	58.7
Inside bed width between wheelwells	48.7	48.7	48.7	48.7
Inside bed depth	20.9	20.9	20.9	20.9
OFF-HIGHWAY (in.)				
Approach/departure angle TRD Pro	21.0/24.0	21.0/24.0	21.0/24.0 26.2/24.2	21.0/24.0
Minimum ground clearance Gas Hybrid	9.3	9.3	9.3 8.5	9.3 8.5
INTERIOR DIMENSIONS (in.)	Double Cab Standard	Double Cab With Moonroof	CrewMax Standard	CrewMax With Panoramic Roof
Head room (front/rear)	41.0/38.5	39.3/36.9	41.0/38.5	39.3/36.9
Hip room (front/rear)	62.6/60.5	62.6/60.5	62.6/60.5	62.6/60.5
Leg room (front/rear)	41.2/33.3	41.2/33.3	41.2/41.6	41.2/41.6
Shoulder room (front/rear)	65.0/63.4	65.0/63.4	65.0/62.4	65.0/62.4
Seating capacity	5	5	5	5
Weights and Capacities	Double Cab 6.5-ft. Standard Bed	Double Cab 8.1-ft. Long Bed	CrewMax 5.5-ft. Short Bed	CrewMax 6.5-ft. Standard Bed
CURB WEIGHT (lbs.)				
i-FORCE 3.4L-T V6 4x2 SR SR5 Limited Platinum 1794 Edition	5095 5095 5215	5290 5290	5160 5160 5245 5325 5325	5355 5465 5535 5535
i-FORCE 3.4L-T V6 4x4 SR SR5 Limited Platinum 1794 Edition	5380 5380 5490	5565 5565	5390 5390 5490 5620 5620	5620 5720 5800 5800
i-FORCE MAX 3.4L-T V6 Hybrid 4x2 Limited Platinum 1794 Edition			5710 5800 5800	5785 5865 5865
i-FORCE MAX 3.4L-T V6 Hybrid 4x4 Limited Platinum 1794 Edition TRD Pro Capstone			6010 6095 6095 6015 6185	6095 6185 6185

DOUBLE CAB



8.1-ft. Long Bed



6.5-ft. Std. Bed

CREWMAX



6.5-ft. Std. Bed



5.5-ft. Short Bed

GVWR—GROSS VEHICLE WEIGHT RATING (lbs.)	Double Cab 6.5-ft. Standard Bed	Double Cab 8.1-ft. Long Bed	CrewMax 5.5-ft. Short Bed	CrewMax 6.5-ft. Standard Bed
i-FORCE 3.4L-T V6 4x2 SR SR5 Limited Platinum 1794 Edition	7035 7035 7075	7165 7165	6990 6990 7000 7045 7045	7165 7165 7165 7165 7165
i-FORCE 3.4L-T V6 4x4 SR SR5 Limited Platinum 1794 Edition	7265 7265 7310	7375 7375	7210 7210 7230 7285 7285	7340 7365 7375 7375
i-FORCE MAX 3.4L-T V6 Hybrid 4x2 Limited Platinum 1794 Edition			7375 7440 7440	7465 7520 7520
i-FORCE MAX 3.4L-T V6 Hybrid 4x4 Limited Platinum 1794 Edition TRD Pro Capstone			7615 7660 7660 7615 7670	7750 7780 7780

Max Towing (lbs.)1

i-FORCE 3.4L-T V6 4x2 SR SR5 Limited Platinum 1794 Edition	8300 12,000 11,400	8300 11,370	8300 11,400 11,350 11,310 11,380	11,270 11,230 11,180 11,290
i-FORCE 3.4L-T V6 4x4 SR SR5 Limited Platinum 1794 Edition	8300 11,200 11,110	8300 11,090	8300 11,160 11,120 11,050 11,050	11,010 10,970 10,890 10,890
i-FORCE MAX 3.4L-T V6 Hybrid 4x2 Limited Platinum 1794 Edition			11,450 11,380 11,380	11,350 11,290 11,290
i-FORCE MAX 3.4L-T V6 Hybrid 4x4 Limited Platinum 1794 Edition TRD Pro Capstone			11,170 11,020 11,020 11,175 10,340	11,040 10,960 10,960

Max Payload (lbs.)37

i-FORCE 3.4L-T V6 4x2 SR SR5 Limited Platinum 1794 Edition	1940 1940 1860	1810 1875	1830 1830 1755 1720 1720	1810 1700 1630 1630
i-FORCE 3.4L-T V6 4x4 SR SR5 Limited Platinum 1794 Edition	1885 1885 1820	1810 1810	1820 1820 1740 1665 1665	1720 1645 1575 1575
i-FORCE MAX 3.4L-T V6 Hybrid 4x2 Limited Platinum 1794 Edition			1665 1640 1640	1680 1655 1655
i-FORCE MAX 3.4L-T V6 Hybrid 4x4 Limited Platinum 1794 Edition TRD Pro Capstone			1605 1565 1565 1600 1485	1665 1595 1595

DISCLOSURES

1. Before towing, confirm your vehicle and trailer are compatible, hooked up and loaded properly and that you have any necessary additional equipment. Do not exceed any Weight Ratings and follow all instructions in your Owner's Manual. The maximum you can tow depends on base curb weight plus the total weight of any cargo, occupants, and added vehicle equipment. "Added vehicle equipment" includes additional standard/optional equipment and accessories added by the manufacturer, dealers, and/or vehicle owners. The only way to be certain of your vehicle's exact curb weight is to weigh your vehicle without passengers or cargo. [Calculated with the new SAE J2807 method.] Installation of a tow hitch receiver or other accessories located near the rear bumper may require disabling or removing the kick sensor, and the sensor operation setting in your vehicle should be turned off. See Owner's Manual for limitations. 2. EPA-estimated 18 city/23 highway/20 combined mpg rating for 2024 Tundra SR 4x2; EPA-estimated 18 city/23 highway/20 combined mpg rating for 2024 Tundra SR5, Limited, Platinum and 1794 Edition 4x2; EPA-estimated 17 city/23 highway/19 combined mpg rating for 2024 Tundra SR 4x4; EPA-estimated 17 city/22 highway/19 combined mpg rating for 2024 Tundra SR5, Limited, Platinum and 1794 Edition 4x4. EPA-estimated 20 city/24 highway/22 combined mpg rating for 2024 Tundra Limited 4x2 Hybrid, Platinum 4x2 Hybrid and 1794 Edition 4x2 Hybrid; EPA-estimated 19 city/22 highway/21 combined mpg rating for 2024 Tundra Limited 4x4 Hybrid, Platinum 4x4 Hybrid, 1794 Edition 4x4 Hybrid and Capstone 4x4 Hybrid; EPA-estimated 18 city/20 highway/19 combined mpg rating for 2024 Tundra TRD Pro 4x4 Hybrid. Use for comparison purposes only. Your mileage will vary for many reasons, including your vehicle's condition and how/where you drive. See www.fueleconomy.gov. 3. The Toyota Tundra is designed to meet most off-road driving requirements, but off-roading is inherently dangerous. Abusive use may result in bodily harm or vehicle damage. Toyota encourages responsible operation to help protect you, your vehicle and the environment. Seatbelts should be worn at all times. Do not allow passengers to ride in cargo area. 4. Crawl Control is designed for driving on difficult terrain at low speeds and assists the driver by controlling acceleration and braking, allowing the driver to focus on steering. See Owner's Manual for additional limitations and details. 5. The Multi-Terrain Monitor view is limited and can be affected by environmental conditions. See Owner's Manual for additional limitations and details. 6. The Panoramic View Monitor does not provide a comprehensive view of the area surrounding the vehicle. You should also look around outside your vehicle and use your mirrors to confirm surrounding clearance. Environmental conditions may limit effectiveness and view may become obscured. See Owner's Manual for additional limitations and details. 7. The backup camera does not provide a comprehensive view of the rear area of the vehicle/ trailer. When using straight path assist, driver should confirm clearance and is still responsible for safe operation. See Owner's Manual for limitations. 8. Do not rely exclusively on Blind Spot Monitor. Look over shoulder and use turn signal. See Owner's Manual for limitations. 9. Integrated Trailer Brake Controller is an electronic system that operates in tandem with a trailer equipped with an electric braking system. It is designed to help the driver maintain trailer control by increasing or reducing trailer braking based on trailer weight. It is not a substitute for safe towing practices. Factors including speed, weather, road conditions and driver input can all affect trailer braking control. See Owner's Manual for additional limitations and details. 10. Do not rely exclusively on the Rear Cross-Traffic Alert. Visually confirm clearance during use. See Owner's Manual for limitations. 11. Cargo and load capacity limited by weight and distribution. Always properly secure cargo and cargo area. 12. BBS® is a registered trademark of BBS of America, Inc. 13. Falken is a registered trademark of Sumitomo Rubber Industries, Ltd. 14. FOX is a registered trademark of FOX Factory, Inc. 15. Bilstein® is a registered trademark of ThyssenKrupp Bilstein GmbH FED REP GERMANY. 16. JBL® is a registered trademark of Harman International Industries, Inc. 17. Apps and services are subject to change at any time without notice. Data charges may apply. Apple CarPlay® functionality requires a compatible iPhone® connected wirelessly to the vehicle. Apple CarPlay® is a registered trademark of Apple Inc. 18. iPhone® is a registered trademark of Apple Inc. All rights reserved 19. Google, Android, Android Auto, YouTube Music and other marks are trademarks of Google LLC. 20. To wirelessly use Android Auto on your car display, you need a compatible Android smartphone with an active data plan. You can check which smartphones are compatible at https://www.android.com/auto/compatibility/. Operability depends on network availability, a cellular connection and GPS signal. Services subject to change at any time without notice. Data charges may apply. To learn more, go to https://www.toyota.com/audio-multimedia/ To learn more about Toyota's Connected Services data collection, use, sharing and retention practices, please visit https://www.toyota.com/support/privacy-notice/. 21. Trial length and service availability may vary by model, model year or trim. Service will automatically stop at the end of your trial subscription period unless you decide to continue service. If you do not wish to enjoy your trial, you can cancel by calling the number below. All SiriusXM services require a subscription, each sold separately by SiriusXM after the trial period. Service subject to the SiriusXM Customer Agreement and Privacy Policy; visit www.siriusxm.com to see complete terms and how to cancel which includes calling 1-866-635-2349. Some services and features are subject to device capabilities and location availability. All fees, content and features are subject to change. SiriusXM, Pandora and all related logos are trademarks of Sirius XM Radio Inc. and its respective subsidiaries. 22. Sirius XM® services require a subscription after trial period. See Sirius XM Customer Agreement for complete terms at www.siriusxm.com. 23. Toyota Connected Services depend on certain factors outside of Toyota's control in order to operate, including cellular network availability and GPS signal. Without either of these things, operability may be limited or precluded, including access to response center and emergency support. Services vary by vehicle and are subject to change at any time without notice. Requires app download/registration and subscription after trial (if applicable). Terms of Use apply. Data charges may apply. See Owner's Manual and https://www.toyota.com/ connected-services/. For Toyota's Connected Services' data collection, use, sharing and retention practices, please visit https://www.toyota.com/support/privacy-notice/. Connected Services trials are at no extra cost. All trials begin on the original date of purchase or lease of a new vehicle, with the exception of Wi-Fi for which the trial begins at the time of activation. Paid subscription required after trial in order to continue accessing the respective services. Terms of Use apply. 24. Safety Connect® depends on factors outside of Toyota's control in order to operate, including cellular network availability and GPS signal. Without either of these things, operability may be limited or precluded, including access to response center and emergency support. Stolen vehicle police report required to use Stolen Vehicle Locator. If subscription includes Automatic Collision Notification, it will activate only in limited circumstances. Services vary by vehicle and are subject to change at any time without notice. Terms of Use apply. Data charges may apply. See Owner's Manual and https://www.toyota. com/connected-services/. For Toyota's Connected Services' data collection, use, sharing and retention practices, please visit https://www.toyota.com/support/privacy-notice/. The Safety Connect. trial period (if applicable) is at no extra cost and begins on the original date of purchase or lease of a new vehicle. Subscription required after trial to access the service 25. Requires cellular network availability, a cellular connection and GPS signal. May not work in all areas. Service may vary by vehicle and region. See Toyota dealer for details and exclusions. 26. Building and/or parking structures may limit system effectiveness. Stolen vehicle police report required to use Stolen Vehicle Locator. For additional assistance contact the Toyota Brand Engagement Center at 1-800-331-4331. 27. Service Connect depends on certain factors outside of Toyota's control in order to operate, including cellular network availability and GPS signal. Without either of these things, operability may be limited or precluded. Information provided is based on the last time data was collected from vehicle and is not real-time data. Services vary by vehicle and are subject to change at any time without notice. Terms of Use apply. Data charges may apply. See usage precautions and service limitations in Owner's Manual and https://www.toyota.com/connected-services/. To learn about Toyota's Connected Services' data collection, use, sharing and retention practices, please visit https://www.toyota.com/support/privacy-notice/. Service Connect is not renewable as a stand-alone service and requires a subscription to any of Safety Connect®, Remote Connect or Drive Connect upon trial expiration. The Service Connect trial period is at no extra cost and begins on the original date of purchase or lease of a new vehicle. Subscription required after trial. Service Connect renewal will be included when Safety Connect., Remote Connect or Destination Assist connected service renewal is selected. 28. Service not available everywhere or in every vehicle. Depends on cellular network availability and GPS signal. Without either of these things, operability may be limited or precluded. Up to 5 devices can be supported using in-vehicle connectivity. Services subject to change at any time without notice. The Wi-Fi Connect trial begins at the time of enrollment and expires the earlier of 3GB data use or the 1-month trial period ends. Paid subscription required after trial. Select models include Integrated Streaming capability, which requires a separate subscription to thirdparty provider services. Data charges may apply. Valid in the contiguous U.S. and Alaska. Go to https://myvehicle.att.com/#/toyota/learn?language=en&country=US for terms and conditions. Terms of Use apply. 29. Apple Music and the Apple logo are trademarks of Apple Inc., registered in the U.S. and other countries. Requires Wi-Fi Connect subscription after trial (if applicable) and your own Apple Music account. 30. Amazon, Amazon Music, and related marks are trademarks of Amazon.com, Inc., or its affiliates. 31. Drive Connect availability and accuracy depend on certain factors outside of Toyota's control in order to operate, including 4G network availability, a cellular connection and GPS signal. Without any one or more of these things, operability may be limited or precluded. Services subject to change at any time without notice. Requires app download/registration and subscription after trial (if applicable). Terms of Use apply. Data charges may apply. See Owner's Manual and https://www.toyota.com/connected-services/ for limitations. To learn about Toyota's Connected Services data collection, use, sharing and retention practices, visit https://www.toyota.com/support/privacy-notice/. The Drive Connect trial period is at no extra cost and begins on the original date of purchase or lease of a new vehicle. Paid subscription required after trial (if applicable) to access the service. Terms of Use apply. 32. Destination Assist requires a trial or subscription to Drive Connect. Drive Connect availability and accuracy depend on certain factors outside of Toyota's control in order to operate, including 4G network availability, a cellular connection and GPS signal. Without any one or more of these things, operability may be limited or precluded. Services subject to change at any time without notice. Requires app download/registration and subscription after trial (if applicable). Terms of Use apply. Data charges may apply. See Owner's Manual and https://www.toyota.com/connectedservices/ for limitations. To learn about Toyota's Connected Services data collection, use, sharing and retention practices, visit https://www.toyota.com/support/privacy-notice/. The Destination Assist trial period begins on original purchase or lease date of new vehicle. Paid subscription required after trial (if applicable). Terms of Use apply. 33. Intelligent Assistant requires a trial or subscription to Drive Connect. Drive Connect availability and accuracy depend on certain factors outside of Toyota's control in order to operate, including 4G network availability, a cellular connection and GPS signal. Without any one or more of these things, operability may be limited or precluded. Services subject to change at any time without notice Requires app download/registration and subscription after trial (if applicable). Terms of Use apply. Data charges may apply. See Owner's Manual and https://www.toyota.com/ connected-services/ for limitations. To learn about Toyota's Connected Services data collection, use, sharing and retention practices, visit https://www.toyota.com/support/privacynotice/. 34. Cloud Navigation requires a trial or subscription to Drive Connect. Drive Connect availability and accuracy depend on certain factors outside of Toyota's control in order to operate, including 4G network availability, a cellular connection and GPS signal. Without any one or more of these things, operability may be limited or precluded. Services subject to change at any time without notice. Requires app download/registration and subscription after trial (if applicable). Terms of Use apply. Data charges may apply. See Owner's Manual and https://www.toyota.com/connected-services/ for limitations. To learn about Toyota's Connected Services data collection, use, sharing and retention practices, visit https://www.toyota. com/support/privacy-notice/. 35. Use only if aware of circumstances surrounding vehicle it is legal safe to do so (e.g., do not remotely start a gas engine vehicle in an enclosed space or if vehicle is occupied by a child). Remote Connect depends on certain factors outside of Toyota's control in order to operate, including cellular network availability and GPS signal. Without either of these things, operability may be limited or precluded. Services subject to change at any time without notice. Bluetooth® connectivity is required if your subscription includes Digital Key capability. Remote start/stop only available on select models. See your Toyota dealer for details. Terms of Use apply. Data charges may apply. See Owner's Manual and https://www.toyota.com/connected-services/. To learn about Toyota's Connected Services' data collection, use, sharing and retention practices, please visit https://www.toyota com/support/privacy-notice/. Trial period begins on original purchase or lease date of new vehicle. Paid subscription required after trial (if applicable). Terms of Use apply

DISCLOSURES

36. Digital Key function requires Remote Connect trial or subscription. Use only if aware of circumstances surrounding vehicle and it is legal and safe to do so (e.g., do not remotely start engine if vehicle is in an enclosed space or vehicle is occupied by a child). Remote Connect depends on factors outside of Toyota's control, including an operative telematics device, a cellular connection, GPS signal, and the availability of a compatible wireless network, without which system functionality and availability may be limited or precluded. Digital Key also requires Bluetooth® connectivity. Service may vary by vehicle and region. Requires app download and registration/subscription after trial (if applicable). Terms of Use apply. Data charges may apply. Remote start/stop not available on manual transmission-equipped vehicles. Services subject to change at any time without notice. See usage precautions and service limitations in Toyota Owner's Manual and at https://www.toyota.com/connected-services/ for additional details. To learn about Toyota's Connected Services data collection, use, sharing and retention practices, please visit https://www.toyota.com/privacyvts/. 37. Payload includes the weight of occupants, cargo and options and is limited by weight distribution. 38. Toyota Safety SenseTM effectiveness is dependent on many factors including road, weather and vehicle conditions. Drivers are responsible for their own safe driving. Always pay attention to your surroundings and drive safely. See Owner's Manual for limitations. 39. The Pre-Collision System (PCS) with Pedestrian Detection (PD) is designed to determine if impact is imminent and help reduce impact speed and damage in certain frontal collisions involving a vehicle, a pedestrian or a bicyclist. PCS w/PD is not a substitute for safe and attentive driving. System effectiveness depends on many factors, such as speed, size and position of pedestrian or bicyclist and weather, light and road conditions. See Owner's Manual for limitations. 40. Full-Speed Range Dynamic Radar Cruise Control is not a substitute for safe and attentive driving. See Owner's Manual for instructions and limitations. 41. Lane Departure Alert with Steering Assist is designed to read visible lane markers under certain conditions. It provides a visual/audible alert and slight steering force when lane departure is detected. It is not a collision-avoidance system or a substitute for safe and attentive driving. Effectiveness depends on many factors including road, weather and vehicle conditions. See Owner's Manual for limitations. 42. The Lane Tracing Assist (LTA) lane centering function is designed to read visible lane markers and detect other vehicles under certain conditions. It is only operational when DRCC is engaged. Not available on vehicles with manual transmissions. See Owner's Manual for limitations. 43. Automatic High Beams operate at speeds above 21 mph. See Owner's Manual for instruction and limitations. 44. Road Sign Assist only recognizes certain road signs. See Owner's Manual for limitations. 45. EPA-estimated 18 city/24 highway/20 combined mpg rating for 2024 Tundra SR 4x2; EPA-estimated 18 city/23 highway/20 combined mpg rating for 2024 Tundra SR5, Limited, Platinum and 1794 Edition 4x2; EPA-estimated 17 city/23 highway/19 combined mpg rating for 2024 Tundra SR 4x4; EPA-estimated 17 city/22 highway/19 combined mpg rating for 2024 Tundra SR5, Limited, Platinum and 1794 Edition 4x4. EPA-estimated 20 city/24 highway/22 combined mpg rating for 2024 Tundra Limited 4x2 Hybrid, Platinum 4x2 Hybrid and 1794 Edition 4x2 Hybrid; EPA-estimated 19 city/22 highway/21 combined mpg rating for 2024 Tundra Limited 4x4 Hybrid, Platinum 4x4 Hybrid, 1794 Edition 4x4 Hybrid and Capstone 4x4 Hybrid; EPA-estimated 18 city/20 highway/19 combined mpg rating for 2024 Tundra TRD Pro 4x4 Hybrid. Use for comparison purposes only. Your mileage will vary for many reasons, including your vehicle's condition and how/where you drive. See www.fueleconomy.gov. 46. SofTex* is a registered trademark of Toyota Motor Sales, U.S.A., Inc. 47. HomeLink* and the HomeLink* house icon are registered trademarks of Gentex Corporation. 48. Downhill Assist Control is designed to help driver maintain vehicle control and speed on steep, downhill descents and is not a substitute for safe driving judgment and practices. Factors including speed, grade, surface conditions and driver input can affect the DAC's ability to prevent loss of control. See Owner's Manual for additional limitations and details. 49. BedStep® is a registered trademark of AMP Research. All rights reserved. 50. Extra-cost color. 51. Toyota strives to build vehicles to match customer interest and thus they typically are built with popular options and option packages. Not all options/packages are available separately and some may not be available in all regions of the country. See toyota com for information about options/packages commonly available in your area. If you would prefer a vehicle without any or with different options, contact your dealer to check for current availability or the possibility of placing a special order. Color(s) depicted may vary based on multiple factors, including ambient lighting and the format in which it is being viewed (e.g., computer, mobile device or print). 52. Standard on Limited, Platinum, 1794 Edition and TRD Pro grades; available on SR and SR5 grades. 53. Do not exceed 120V. See Owner's Manual for additional limitations and details. 54. Be sure to obey traffic regulations and maintain awareness of road and traffic conditions at all times. System functionality and accuracy of information depends on many factors. Use common sense when relying on information provided. Services and programming subject to change. Updates may be at an additional cost. See Owner's Manual for limitations. 55. The backup camera does not provide a comprehensive view. Always look over shoulder and use outside mirrors. See Owner's Manual for limitations. 56. May not be compatible with all mobile phones, smart devices, tablets, e-readers, MP3/WMA players and like models. 57. Rated for 12 volts/10 amps. See Owner's Manual for additional limitations and details. 58. Wireless charging may not be compatible with all mobile phones, smart devices, tablets, e-readers, MP3/WMA players and like products. 59. This floor mat/floor liner was designed specifically for use in your model and model year vehicle and SHOULD NOT be used in any other vehicle. To avoid potential interference with pedal operation, each mat/liner must be secured with its fasteners. Do not install a floor mat/floor liner on top of an existing floor mat/floor liner. 60. Front and Rear Parking Assist with Automatic Braking (PA w/AB) may warn drivers of, and potentially brake for front and rear collisions with certain objects when traveling at low speeds. Drivers should visually confirm clearance during use. See Owner's Manual for instructions and limitations. 61. The Tire Pressure Monitor System alerts the driver when tire pressure is critically low. For optimal tire wear and performance, tire pressure should be checked regularly with a gauge; do not rely solely on the monitor system. See Owner's Manual for limitations and details. 62. Airbag systems supplement the seatbelts and are designed to inflate only under certain conditions and in certain types of severe collisions. Always wear seatbelt, sit upright in middle and as far back in seat as possible to help decrease risk of injury. Do not put objects in front of an airbag. See Owner's Manual for limitations. 63. Active front headrests can help reduce the extent of whiplash in certain types of rear-end collisions. 64. Vehicle Stability Control is an electronic system designed to help the driver maintain vehicle control under adverse conditions. It is not a substitute for safe and attentive driving practices. Factors including speed, road conditions, weather and driver steering input can all affect whether VSC will be effective in preventing a loss of control. See Owner's Manual for additional limitations and details. 65. Brake Assist is designed to help the driver take advantage of ABS and is not a substitute for safe driving practices. Braking effectiveness also depends on proper vehicle maintenance, tire and road conditions. See Owner's Manual for additional limitations and details. 66. Smart Stop Technology® operates only in the event of certain contemporaneous brake and accelerator pedal applications. When engaged, the system will reduce power to help the brakes bring the vehicle to a stop. Factors including speed, road conditions and driver input can all impact stopping distance. Smart Stop Technology® is not a substitute for safe and attentive driving and does not guarantee instant stopping. See Owner's Manual for additional limitations and details. 67. Hill Start Assist Control is designed to help minimize backward rolling on steep ascents. It is not a substitute for safe driving judgment and practices. Factors including speed, grade, surface conditions and driver input can all affect whether HAC will be effective in preventing a loss of control. See Owner's Manual for additional limitations and details. 68. Toyota app requires an active Remote Connect trial or subscription. 69. Depending on exterior color. 70. The Destination Assist trial period begins on original purchase or lease date of new vehicle. Paid subscription required after trial (if applicable). Terms of Use apply. 71. Before towing, confirm Stop and Start Engine System is disengaged (V6 gas models only). 72. Auto LSD is an electronic, brake-actuated limited-slip differential that automatically activates when VSC is disengaged at low speeds. See Owner's Manual for additional limitations. 73. When the system is on, Electric Parking Brake is designed to engage the Parking Brake under limited conditions. It may not hold the vehicle under all conditions. See Owner's Manual for additional limitations and details. 74. Trailer-Sway Control (TSC) is an electronic system designed to help the driver maintain vehicle control under adverse conditions. It is not a substitute for safe driving practices. Factors including speed, road conditions, weather and driver steering input can all affect whether TSC will be effective in preventing a loss of control. See Owner's Manual for additional limitations and details. 75. Available on all 4x4 CrewMax and Double Cab grades except: TRD Pro, Capstone and TRD Sport, and/or those equipped with air suspension or Adaptive Variable Suspension (AVS). 76. The Toyota Genuine Accessory Warranty will only apply when the installation is performed by a trained Toyota-approved installer. Please see dealer for details. 77. The Toyota Tundra lift kit is designed to be compatible with the safety features of Toyota Safety Senset in cluding forward collision mitigation. Use of a non-genuine Toyota lift kit may result in some incompatibility and/or degraded performance of the features that rely on the Toyota Safety Sense™ sensors.

Toyota strives to build vehicles to match customer interest and thus they typically are built with popular options and option packages. Not all options/packages are available separately and some may not be available in all regions of the country. See toyota.com for information about options/packages commonly available in your area. If you would prefer a vehicle without any or with different options, contact your dealer to check for current availability or the possibility of placing a special order.

Color(s) depicted may vary based on multiple factors, including ambient lighting and the format in which it is being viewed (e.g., computer, mobile device or print).

Some vehicles are shown with available equipment. Seatbelts should be worn at all times. For details on vehicle specifications, standard features and available equipment in your area, contact your Toyota dealer. A vehicle with particular equipment may not be available at the dealership. Ask your Toyota dealer to help locate a specifically equipped vehicle.

Toyota Tundra is designed to meet most off-road driving requirements. Abusive use may result in bodily harm or damage. Toyota encourages responsible operation to protect you, your vehicle and the environment. Seatbelts should be worn at all times. Please do not allow passengers to ride in the cargo area. Towing hitch receiver/ball mount kits are not intended to provide crash protection. For details on vehicle specifications, standard features and available equipment in your area, contact your Toyota dealer. A vehicle with particular equipment may not be available at the dealership. Ask your Toyota dealer to help locate a specificatly equipped vehicle.

All information presented herein is based on data available at the time of posting, is subject to change without notice and pertains specifically to mainland U.S.A. vehicles only. Vehicles shown may be prototypes, shown using visual effects and/or shown with options. Actual models may vary.





For Toyota Mobility program details, go to www.toyota.com/mobility or call the Toyota Brand Engagement Center at 1-800-331-4331